## ANNEX VI: ADDITIONAL DATA ON HORIZON 2020 STATE OF PLAY

# Applications to the programme

(Source: CORDA data – cut-off date: 1 January 2023)

Over 1 million applications were submitted through over 285 000 eligible proposals. Organisations located in EU28 Member States account for 88% of all applications, followed by associated countries (8.3%) and non-associated third countries (3.7%).

More detail is available on the tables that follow, on applications and success rates by country by organisation type and by pillar.

Table 18: Applications and success rates by type of organisation

| Type of Organisation                | Applicatio<br>ns in<br>eligible<br>proposals | % of all applications | Applications in<br>retained<br>Proposals | Success<br>rate of<br>application | EU<br>contribution<br>requested in<br>retained<br>proposals (in<br>million EUR) | %     |
|-------------------------------------|----------------------------------------------|-----------------------|------------------------------------------|-----------------------------------|---------------------------------------------------------------------------------|-------|
| Higher Education Institutions (HES) | 357 364                                      | 35.6%                 | 50 330                                   | 14.1%                             | 24 950                                                                          | 38.6% |
| Research Organisations (REC)        | 171 199                                      | 17.0%                 | 31 987                                   | 18.7%                             | 16 405                                                                          | 25.4% |
| Private for-profit entities (PRC)   | 404 260                                      | 40.2%                 | 55 684                                   | 13.8%                             | 19 118                                                                          | 29.5% |
| Public bodies (PUB)                 | 33 232                                       | 3.3%                  | 8 234                                    | 24.8%                             | 2 222                                                                           | 3.4%  |
| Other (OTH)                         | 38 544                                       | 3.8%                  | 7 392                                    | 19.2%                             | 2 007                                                                           | 3.1%  |
| Total                               | 1 004 599                                    | 100%                  | 153 627                                  | 15.3%                             | 64 702                                                                          | 100%  |

Table 19: Applications by country and type of participating organisation in Horizon 2020 (Source: CORDA data – cut-off date: 1 January 2023)

| EU-28<br>Member State | Country<br>code | group        | Horizon 2020<br>applications in<br>eligible proposals<br>over 2014-2020 | Excellent<br>Science | Industrial<br>Leadership | Societal<br>challenges | Spreading<br>excellence<br>and<br>widening<br>participation | Other  | Excellent<br>Science | Industrial<br>Leadership | Societal<br>challenges | Spreading<br>excellence<br>and widening<br>participation | Other | Excellent<br>Science | Industrial<br>Leadership | Societal<br>challenges | Spreading<br>excellence<br>and<br>widening<br>participation | Other |
|-----------------------|-----------------|--------------|-------------------------------------------------------------------------|----------------------|--------------------------|------------------------|-------------------------------------------------------------|--------|----------------------|--------------------------|------------------------|----------------------------------------------------------|-------|----------------------|--------------------------|------------------------|-------------------------------------------------------------|-------|
|                       |                 |              |                                                                         |                      | Numbe                    | er of applicat         | ions                                                        |        | %                    | of applicatio            | ns of the cou          | intry by pillar                                          |       |                      | % of all a               | pplications p          | er pillar                                                   |       |
| Austria               | AT              | EU-15        | 25,663                                                                  | 8,577                | 5,770                    | 9,795                  | 300                                                         | 1,221  | 33%                  | 22%                      | 38%                    | 1%                                                       | 5%    | 2%                   | 3%                       | 3%                     | 3%                                                          | 3%    |
| Belgium               | BE              | EU-15        | 40,307                                                                  | 13,760               | 7,459                    | 17,001                 | 306                                                         | 1,781  | 34%                  | 19%                      | 42%                    | 1%                                                       | 4%    | 4%                   | 3%                       | 5%                     | 3%                                                          | 4%    |
| Bulgaria              | BG              | EU-13        | 6,695                                                                   | 963                  | 1,644                    | 3,452                  | 166                                                         | 470    | 14%                  | 25%                      | 52%                    | 2%                                                       | 7%    | 0%                   | 1%                       | 1%                     | 2%                                                          | 1%    |
| Cyprus                | CY              | EU-13        | 6,654                                                                   | 1,474                | 1,432                    | 3,020                  | 322                                                         | 406    | 22%                  | 22%                      | 45%                    | 5%                                                       | 6%    | 0%                   | 1%                       | 1%                     | 3%                                                          | 1%    |
| Czechia               | CZ              | EU-13        | 10,441                                                                  | 3,515                | 2,399                    | 3,588                  | 302                                                         | 637    | 34%                  | 23%                      | 34%                    | 3%                                                       | 6%    | 1%                   | 1%                       | 1%                     | 3%                                                          |       |
| Germany               | DE              | EU-15        | 108,127                                                                 | 44,214               | 24,892                   | 33,683                 | 1,214                                                       | 4,124  | 41%                  | 23%                      | 31%                    | 1%                                                       | 4%    | 12%                  | 11%                      | 9%                     | 12%                                                         | 10%   |
| Denmark               | DK              | EU-15        | 23,934                                                                  | 10,912               | 4,064                    | 7,848                  | 198                                                         | 912    | 46%                  | 17%                      | 33%                    | 1%                                                       | 4%    | 3%                   | 2%                       | 2%                     | 2%                                                          | 2%    |
| Estonia               | EE              | EU-13        | 5,754                                                                   | 1,192                | 1,418                    | 2,636                  | 198                                                         | 310    | 21%                  | 25%                      | 46%                    | 3%                                                       | 5%    | 0%                   | 1%                       | 1%                     | 2%                                                          | 1%    |
| Greece                | EL              | EU-15        | 34,570                                                                  | 7,037                | 9,392                    | 16,259                 | 207                                                         | 1,675  | 20%                  | 27%                      | 47%                    | 1%                                                       | 5%    | 2%                   |                          |                        | 2%                                                          |       |
| Spain                 | ES              | EU-15        | 110,661                                                                 | 34,922               | 28,703                   | 41,953                 | 496                                                         | 4,587  | 32%                  |                          | 38%                    |                                                          | 4%    | 9%                   | 13%                      | 12%                    | 5%                                                          |       |
| Finland               | FI              | EU-15        | 22,055                                                                  | 7,039                | 6,118                    | 7,901                  | 200                                                         | 797    | 32%                  | 28%                      | 36%                    | 1%                                                       | 4%    | 2%                   | 3%                       | 2%                     | 2%                                                          | 2%    |
| France                | FR              | EU-15        | 77,950                                                                  | 34,598               | 16,716                   | 23,500                 | 527                                                         | 2,609  | 44%                  | 21%                      | 30%                    |                                                          | 3%    | 9%                   | 8%                       | 7%                     | 5%                                                          | 6%    |
| Croatia               | HR              | EU-13        | 4,848                                                                   | 1,084                | 781                      | 2,523                  | 196                                                         | 264    | 22%                  | 16%                      | 52%                    | 4%                                                       | 5%    | 0%                   | 0%                       | 1%                     | 2%                                                          |       |
| Hungary               | HU              | EU-13        | 10,580                                                                  | 2,620                | 2,571                    | 4,643                  | 154                                                         | 592    | 25%                  | 24%                      | 44%                    | 1%                                                       | 6%    | 1%                   | 1%                       | 1%                     | 1%                                                          |       |
| Ireland               | IE              | EU-15        | 17,906                                                                  | 6,396                | 4,364                    | 6,125                  | 134                                                         | 887    | 36%                  | 24%                      | 34%                    | 1%                                                       | 5%    | 2%                   | 2%                       | 2%                     | 1%                                                          |       |
| Italy                 | IT              | EU-15        | 109,623                                                                 | 34,594               | 27,267                   | 42,711                 | 783                                                         | 4,268  | 32%                  | 25%                      | 39%                    |                                                          | 4%    | 9%                   | 12%                      | 12%                    | 8%                                                          |       |
| Lithuania             | LT              | EU-13        | 4,161                                                                   | 923                  | 899                      | 1,819                  | 149                                                         | 371    | 22%                  |                          | 44%                    | 4%                                                       | 9%    | 0%                   | 0%                       | 1%                     | 1%                                                          |       |
| Luxembourg            | LU              | EU-15        | 3,271                                                                   | 797                  | 1,011                    | 1,287                  | 47                                                          | 129    | 24%                  | 31%                      | 39%                    | 1%                                                       | 4%    | 0%                   | 0%                       | 0%                     | 0%                                                          | 0%    |
| Latvia                | LV              | EU-13        | 3,480                                                                   | 707                  | 874                      | 1,573                  | 129                                                         | 197    | 20%                  |                          | 45%                    | 4%                                                       | 6%    | 0%                   | 0%                       | 0%                     | 1%                                                          |       |
| Malta                 | MT              | EU-13        | 1,626                                                                   | 332                  | 275                      | 838                    | 65                                                          | 116    | 20%                  | 17%                      | 52%                    | 4%                                                       | 7%    | 0%                   | 0%                       | 0%                     | 1%                                                          |       |
| Netherlands           | NL              | EU-15        | 55,954                                                                  | 24,054               | 9,719                    | 19,595                 | 457                                                         | 2,129  | 43%                  | 17%                      | 35%                    | 1%                                                       | 4%    | 6%                   | 4%                       | 5%                     | 4%                                                          |       |
| Poland                | PL              | EU-13        | 18,251                                                                  | 5,203                | 4,259                    | 7,531                  | 412                                                         | 846    | 29%                  | 23%                      | 41%                    | 2%                                                       | 5%    | 1%                   | 2%                       | 2%                     | 4%                                                          | 2%    |
| Portugal              | PT              | EU-15        | 25,382                                                                  | 8,279                | 5,691                    | 9,804                  | 561                                                         | 1,047  | 33%                  | 22%                      | 39%                    | 2%                                                       | 4%    | 2%                   | 3%                       | 3%                     | 5%                                                          | 3%    |
| Romania               | RO              | EU-13        | 10,640                                                                  | 1,852                | 2,422                    | 5,389                  | 311                                                         | 666    | 17%                  | 23%                      | 51%                    | 3%                                                       | 6%    | 0%                   | 1%                       | 2%                     | 3%                                                          |       |
| Sweden                | SE              | EU-15        | 29,542                                                                  | 12,169               | 6,291                    | 9,737                  | 325                                                         | 1,020  | 41%                  | 21%                      | 33%                    | 1%                                                       | 3%    | 3%                   | 3%                       | 3%                     | 3%                                                          |       |
| Slovenia              | SI              | EU-13        | 10,458                                                                  | 2,513                | 2,596                    | 4,485                  | 228                                                         | 636    | 24%                  | 25%                      | 43%                    | 2%                                                       | 6%    | 1%                   | 1%                       | 1%                     | 2%                                                          |       |
| Slovakia              | SK              | EU-13        | 4,459                                                                   | 930                  | 1,094                    | 1,966                  | 175                                                         | 294    | 21%                  | 25%                      | 44%                    | 4%                                                       | 7%    | 0%                   | 0%                       | 1%                     | 2%                                                          |       |
| United Kingdom        | UK              | EU-15        | 100,607                                                                 | 53,560               | 16,175                   | 27,198                 | 684                                                         | 2,990  | 53%                  | 16%                      | 27%                    | 1%                                                       | 3%    | 14%                  | 7%                       | 8%                     | 7%                                                          | 7%    |
|                       |                 | Total EU-28  | 883,599                                                                 | 324,216              | 196,296                  | 317,860                | 9,246                                                       | 35,981 | 37%                  | 22%                      | 36%                    | 1%                                                       | 4%    | 86%                  | 90%                      | 88%                    | 89%                                                         | 89%   |
|                       |                 | Total EU-13  | 98,047                                                                  | 23,308               | 22,664                   | 43,463                 | 2,807                                                       | 5,805  | 24%                  |                          | 44%                    |                                                          | 6%    | 6%                   | 10%                      |                        | 27%                                                         | 14%   |
|                       |                 | Total EU-15  | 785,552                                                                 | 300,908              | 173,632                  | 274,397                | 6,439                                                       | 30,176 | 38%                  |                          | 35%                    |                                                          | 4%    | 80%                  | 79%                      | 76%                    | 62%                                                         | 75%   |
|                       |                 | ed countries | 83,377                                                                  | 30,948               |                          | 27,892                 | 1,048                                                       | 3,572  | 37%                  |                          | 33%                    |                                                          | 4%    | 8%                   |                          |                        | 10%                                                         | I     |
|                       |                 | id countries | 37,623                                                                  | 20,774               |                          | 13,474                 | 48                                                          | 735    | 55%                  |                          | 36%                    |                                                          | 2%    | 6%                   | 1%                       |                        | 0%                                                          |       |
|                       |                 | rizon 2020   | 1,004,599                                                               | 375,938              | •                        | 359,226                | 10,342                                                      |        | 37%                  |                          | 36%                    |                                                          | 4%    | 100%                 | 100%                     |                        | 100%                                                        |       |

Table 20: Applications by country and type of participating organisation in Horizon 2020 ((Source: CORDA data – cut-off date: 1 January 2023)

| EU-28 Member<br>State | Country<br>code | Country<br>group | Horizon 2020<br>applications in<br>eligible proposals<br>over 2014-2020 | HES     | PRC     | PUB         | REC     | отн    | HES   | PRC          | PUB         | REC        | ОТН  | HES    | PRC          | PUB         | REC          | ОТН  |
|-----------------------|-----------------|------------------|-------------------------------------------------------------------------|---------|---------|-------------|---------|--------|-------|--------------|-------------|------------|------|--------|--------------|-------------|--------------|------|
|                       |                 |                  |                                                                         |         | Numbe   | r of applic | ations  |        | 9     | % of all app | lications p | er country |      | % of a | II applicati | ons per org | ganisation t | type |
| Austria               | AT              | EU-15            | 25,663                                                                  | 8,686   | 10,000  | 513         | 5,348   | 1,116  | 34%   | 39%          | 2%          | 21%        | 4%   | 2%     | 2%           | 2%          | 3%           | 3%   |
| Belgium               | BE              | EU-15            | 40,307                                                                  | 12,417  | 13,800  | 915         | 6,554   | 6,621  | 31%   | 34%          | 2%          | 16%        | 16%  | 3%     | 3%           | 3%          | 4%           | 17%  |
| Bulgaria              | BG              | EU-13            | 6,695                                                                   | 1,077   | 3,239   | 416         | 1,278   | 685    | 16%   | 48%          | 6%          | 19%        | 10%  | 0%     | 1%           | 1%          | 1%           | 2%   |
| Cyprus                | CY              | EU-13            | 6,654                                                                   | 2,153   | 3,474   | 364         | 317     | 346    | 32%   | 52%          | 5%          | 5%         | 5%   | 1%     | 1%           | 1%          | 0%           | 1%   |
| Czechia               | CZ              | EU-13            | 10,441                                                                  | 4,101   | 3,940   | 290         | 1,656   | 454    | 39%   | 38%          | 3%          | 16%        | 4%   | 1%     | 1%           | 1%          | 1%           | 1%   |
| Germany               | DE              | EU-15            | 108,127                                                                 | 36,497  | 42,313  | 1,864       | 24,553  | 2,900  | 34%   | 39%          | 2%          | 23%        | 3%   | 10%    | 10%          | 6%          | 14%          | 8%   |
| Denmark               | DK              | EU-15            | 23,934                                                                  | 11,932  | 8,777   | 1,131       | 1,477   | 617    | 50%   | 37%          | 5%          | 6%         | 3%   | 3%     | 2%           | 3%          | 1%           | 2%   |
| Estonia               | EE              | EU-13            | 5,754                                                                   | 2,032   | 2,665   | 299         | 332     | 426    | 35%   | 46%          | 5%          | 6%         | 7%   | 1%     | 1%           | 1%          | 0%           | 1%   |
| Greece                | EL              | EU-15            | 34,570                                                                  | 9,473   | 13,676  | 1,262       | 9,012   | 1,147  | 27%   | 40%          | 4%          | 26%        | 3%   | 3%     | 3%           | 4%          | 5%           | 3%   |
| Spain                 | ES              | EU-15            | 110,661                                                                 | 26,164  | 47,704  | 4,932       | 27,929  | 3,932  | 24%   | 43%          | 4%          | 25%        | 4%   | 7%     | 12%          | 15%         | 16%          | 10%  |
| Finland               | FI              | EU-15            | 22,055                                                                  | 8,940   | 8,442   | 600         | 3,534   | 539    | 41%   | 38%          | 3%          | 16%        | 2%   | 3%     | 2%           | 2%          | 2%           | 1%   |
| France                | FR              | EU-15            | 77,950                                                                  | 16,468  | 32,738  | 1,816       | 23,822  | 3,106  | 21%   | 42%          | 2%          | 31%        | 4%   | 5%     | 8%           | 5%          | 14%          | 8%   |
| Croatia               | HR              | EU-13            | 4,848                                                                   | 1,571   | 1,811   | 432         | 825     | 209    | 32%   | 37%          | 9%          | 17%        | 4%   | 0%     | 0%           | 1%          | 0%           | 1%   |
| Hungary               | HU              | EU-13            | 10,580                                                                  | 2,525   | 5,679   | 497         | 1,447   | 432    | 24%   | 54%          | 5%          | 14%        | 4%   | 1%     | 1%           | 1%          | 1%           | 1%   |
| Ireland               | IE              | EU-15            | 17,906                                                                  | 8,362   | 7,900   | 525         | 591     | 528    | 47%   | 44%          | 3%          | 3%         | 3%   | 2%     | 2%           | 2%          | 0%           | 1%   |
| Italy                 | IT              | EU-15            | 109,623                                                                 | 34,126  | 50,045  | 3,547       | 18,381  | 3,524  | 31%   | 46%          | 3%          | 17%        | 3%   | 10%    | 12%          | 11%         | 11%          | 9%   |
| Lithuania             | LT              | EU-13            | 4,161                                                                   | 1,349   | 1,671   | 382         | 518     | 241    | 32%   | 40%          | 9%          | 12%        | 6%   | 0%     | 0%           | 1%          | 0%           | 1%   |
| Luxembourg            | LU              | EU-15            | 3,271                                                                   | 641     | 1,838   | 82          | 535     | 175    | 20%   | 56%          | 3%          | 16%        | 5%   | 0%     | 0%           | 0%          | 0%           | 0%   |
| Latvia                | LV              | EU-13            | 3,480                                                                   | 984     | 1,476   | 295         | 502     | 223    | 28%   | 42%          | 8%          | 14%        | 6%   | 0%     | 0%           | 1%          | 0%           | 1%   |
| Malta                 | MT              | EU-13            | 1,626                                                                   | 589     | 764     | 149         | 72      | 52     | 36%   | 47%          | 9%          | 4%         | 3%   | 0%     | 0%           | 0%          | 0%           | 0%   |
| Netherlands           | NL              | EU-15            | 55,954                                                                  | 23,274  | 22,296  | 1,350       | 6,891   | 2,143  | 42%   | 40%          | 2%          | 12%        | 4%   | 7%     | 6%           | 4%          | 4%           | 6%   |
| Poland                | PL              | EU-13            | 18,251                                                                  | 6,067   | 7,472   | 774         | 3,252   | 686    | 33%   | 41%          | 4%          | 18%        | 4%   | 2%     | 2%           | 2%          | 2%           | 2%   |
| Portugal              | PT              | EU-15            | 25,382                                                                  | 6,631   | 9,898   | 1,248       | 6,477   | 1,128  | 26%   | 39%          | 5%          | 26%        | 4%   | 2%     | 2%           | 4%          | 4%           | 3%   |
| Romania               | RO              | EU-13            | 10,640                                                                  | 2,713   | 4,626   | 935         | 1,627   | 739    | 25%   | 43%          | 9%          | 15%        | 7%   | 1%     | 1%           | 3%          | 1%           | 2%   |
| Sweden                | SE              | EU-15            | 29,542                                                                  | 14,606  | 11,177  | 1,181       | 2,040   | 538    | 49%   | 38%          | 4%          | 7%         | 2%   | 4%     | 3%           | 4%          | 1%           | 1%   |
| Slovenia              | SI              | EU-13            | 10,458                                                                  | 2,308   | 4,674   | 546         | 2,452   | 478    | 22%   | 45%          | 5%          | 23%        | 5%   | 1%     | 1%           | 2%          | 1%           | 1%   |
| Slovakia              | SK              | EU-13            | 4,459                                                                   | 1,338   | 2,135   | 240         | 489     | 257    | 30%   | 48%          | 5%          | 11%        | 6%   | 0%     | 1%           | 1%          | 0%           | 1%   |
| United Kingdom        | UK              | EU-15            | 100,607                                                                 | 58,910  | 32,045  | 2,246       | 5,196   | 2,210  | 59%   | 32%          | 2%          | 5%         | 2%   | 16%    | 8%           | 7%          | 3%           | 6%   |
|                       |                 | Total EU-28      | 883,599                                                                 | 305,934 | 356,275 | 28,831      | 157,107 | 35,452 | 34.6% | 40.3%        | 3.3%        | 17.8%      | 4.0% | 86%    | 88%          | 87%         | 92%          | 92%  |
|                       |                 | Total EU-13      | 98,047                                                                  | 28,807  | 43,626  | 5,619       | 14,767  | 5,228  | 29.4% | 44.5%        | 5.7%        | 15.1%      | 5.3% | 8%     | 11%          | 17%         | 9%           | 14%  |
|                       |                 | Total EU-15      | 785,552                                                                 | 277,127 | 312,649 | 23,212      | 142,340 | 30,224 | 35.3% | 39.8%        | 3.0%        | 18.1%      | 3.8% | 78%    | 77%          | 70%         | 83%          | 78%  |
|                       | Associat        | ed countries     | 83,377                                                                  | 32,017  | 36,462  | 3,172       | 9,678   | 2,048  | 38.4% | 43.7%        | 3.8%        | 11.6%      | 2.5% | 9%     | 9%           | 10%         | 6%           | 5%   |
|                       | Th              | rid countries    | 37,623                                                                  | 19,413  | 11,514  | 1,229       | 4,414   | 1,044  | 51.6% | 30.6%        | 3.3%        | 11.7%      | 2.8% | 5%     | 3%           | 4%          | 3%           | 3%   |
|                       | Total H         | orizon 2020      | 1,004,599                                                               | 357,364 | 404,251 | 33,232      | 171,199 | 38,544 | 35.6% | 40.2%        | 3.3%        | 17.0%      | 3.8% | 100%   | 100%         | 100%        | 100%         | 100% |

Legend:

HES - Higher Education Instritutions

REC- Research Organisations

PRC - Private-for-profit entities

PUB - Public bodies

OTH - Other

Table 21: Applications by country and success rates of application in Horizon 2020 (Source: CORDA data – cut-off date: 1 January 2023)

| EU-28 Member<br>State | Country code     | Country     | Horizon 2020<br>applications in<br>eligible proposals<br>over 2014-2020 | % of<br>total | Horizon 2020<br>applications in<br>eligible proposals<br>per year | Horizon 2020 applications in high quality proposals | % of high quality applications | Retained<br>Applications | Success rate of application in Horizon 2020 | '000 of<br>scientists and<br>engineers per<br>country* | Share of scientists and engineers in EU-28 | Applications per '000 of scientists and engineers in the population | European<br>Innovation<br>Scoreboard<br>Country<br>Group (2014) | European<br>Innovation<br>Scoreboard<br>Country<br>Group (2020) |
|-----------------------|------------------|-------------|-------------------------------------------------------------------------|---------------|-------------------------------------------------------------------|-----------------------------------------------------|--------------------------------|--------------------------|---------------------------------------------|--------------------------------------------------------|--------------------------------------------|---------------------------------------------------------------------|-----------------------------------------------------------------|-----------------------------------------------------------------|
| Austria               | AT               | EU-15       | 25,663                                                                  | 2.6%          | 3,666                                                             | 15,440                                              | 60.2%                          | 4,449                    | 17.3%                                       | 329.22                                                 |                                            | 78                                                                  | FOLLOWER                                                        | STRONG                                                          |
| Belgium               | BE               | EU-15       | 40,307                                                                  | 4.0%          | 5,758                                                             | 26,097                                              | 64.7%                          | 7,623                    | 18.9%                                       | 466.96                                                 |                                            | 86                                                                  | FOLLOWER                                                        | STRONG                                                          |
| Bulgaria              | BG               | EU-13       | 6,695                                                                   | 0.7%          | 956                                                               | 2,673                                               | 39.9%                          | 848                      | 12.7%                                       | 191.5                                                  |                                            | 35                                                                  | MODEST                                                          | MODEST                                                          |
| Cyprus                | CY               | EU-13       | 6,654                                                                   | 0.7%          | 951                                                               | 3,608                                               | 54.2%                          | 881                      | 13.2%                                       | 26.18                                                  |                                            | 254                                                                 | FOLLOWER                                                        | MODERATE                                                        |
| Czechia               | CZ               | EU-13       | 10,441                                                                  | 1.0%          | 1,492                                                             | 5,704                                               | 54.6%                          | 1,620                    | 15.5%                                       | 331.22                                                 |                                            | 32                                                                  | MODERATE                                                        | MODERATE                                                        |
| Germany               | DE               | EU-15       | 108,127                                                                 | 10.8%         | 15,447                                                            | 66,661                                              | 61.7%                          | 18,216                   | 16.8%                                       | 3090.6                                                 |                                            | 35                                                                  | LEADER                                                          | STRONG                                                          |
| Denmark               | DK               | EU-15       | 23,934                                                                  | 2.4%          | 3,419                                                             | 15,069                                              | 63.0%                          | 3,615                    | 15.1%                                       | 282.94                                                 |                                            | 85                                                                  | LEADER                                                          | LEADER                                                          |
| Estonia               | EE               | EU-13       | 5,754                                                                   | 0.6%          | 822                                                               | 2,887                                               | 50.2%                          | 791                      | 13.7%                                       | 44.44                                                  | 0.3%                                       | 129                                                                 | FOLLOWER                                                        | STRONG                                                          |
| Greece                | EL               | EU-15       | 34,570                                                                  | 3.4%          | 4,939                                                             | 19,267                                              | 55.7%                          | 4,817                    | 13.9%                                       | 250.76                                                 | 1.5%                                       | 138                                                                 | MODERATE                                                        | MODERATE                                                        |
| Spain                 | ES               | EU-15       | 110,661                                                                 | 11.0%         | 15,809                                                            | 61,970                                              | 56.0%                          | 15,829                   | 14.3%                                       | 1380.32                                                | 8.0%                                       | 80                                                                  | MODERATE                                                        | MODERATE                                                        |
| Finland               | FI               | EU-15       | 22,055                                                                  | 2.2%          | 3,151                                                             | 11,922                                              | 54.1%                          | 3,122                    | 14.2%                                       | 277.42                                                 | 1.6%                                       | 80                                                                  | LEADER                                                          | LEADER                                                          |
| France                | FR               | EU-15       | 77,950                                                                  | 7.8%          | 11,136                                                            | 48,926                                              | 62.8%                          | 13,622                   | 17.5%                                       | 1739.62                                                | 10.1%                                      | 45                                                                  | FOLLOWER                                                        | STRONG                                                          |
| Croatia               | HR               | EU-13       | 4,848                                                                   | 0.5%          | 693                                                               | 2,282                                               | 47.1%                          | 657                      | 13.6%                                       | 96.66                                                  | 0.6%                                       | 50                                                                  | MODERATE                                                        | MODERATE                                                        |
| Hungary               | HU               | EU-13       | 10,580                                                                  | 1.1%          | 1,511                                                             | 5,132                                               | 48.5%                          | 1,353                    | 12.8%                                       | 260.3                                                  | 1.5%                                       | 41                                                                  | MODERATE                                                        | MODERATE                                                        |
| Ireland               | IE               | EU-15       | 17,906                                                                  | 1.8%          | 2,558                                                             | 10,546                                              | 58.9%                          | 2,657                    | 14.8%                                       | 231.44                                                 | 1.3%                                       | 77                                                                  | FOLLOWER                                                        | STRONG                                                          |
| Italy                 | IT               | EU-15       | 109,623                                                                 | 10.9%         | 15,660                                                            | 56,469                                              | 51.5%                          | 14,245                   | 13.0%                                       | 1043.38                                                | 6.1%                                       | 105                                                                 | MODERATE                                                        | MODERATE                                                        |
| Lithuania             | LT               | EU-13       | 4,161                                                                   | 0.4%          | 594                                                               | 1,976                                               | 47.5%                          | 541                      | 13.0%                                       | 97.28                                                  | 0.6%                                       | 43                                                                  | MODERATE                                                        | MODERATE                                                        |
| Luxembourg            | LU               | EU-15       | 3,271                                                                   | 0.3%          | 467                                                               | 1,955                                               | 59.8%                          | 541                      | 16.5%                                       | 26.94                                                  | 0.2%                                       | 121                                                                 | FOLLOWER                                                        | LEADER                                                          |
| Latvia                | LV               | EU-13       | 3,480                                                                   | 0.3%          | 497                                                               | 1,567                                               | 45.0%                          | 477                      | 13.7%                                       | 47.54                                                  | 0.3%                                       | 73                                                                  | MODEST                                                          | MODERATE                                                        |
| Malta                 | MT               | EU-13       | 1,626                                                                   | 0.2%          | 232                                                               | 812                                                 | 49.9%                          | 227                      | 14.0%                                       | 16.02                                                  | 0.1%                                       | 101                                                                 | MODERATE                                                        | MODERATE                                                        |
| Netherlands           | NL               | EU-15       | 55,954                                                                  | 5.6%          | 7,993                                                             | 35,717                                              | 63.8%                          | 9,666                    | 17.3%                                       | 834.52                                                 | 4.9%                                       | 67                                                                  | FOLLOWER                                                        | LEADER                                                          |
| Poland                | PL               | EU-13       | 18,251                                                                  | 1.8%          | 2,607                                                             | 8,959                                               | 49.1%                          | 2,483                    | 13.6%                                       | 1169.98                                                | 6.8%                                       | 16                                                                  | MODERATE                                                        | MODERATE                                                        |
| Portugal              | PT               | EU-15       | 25,382                                                                  | 2.5%          | 3,626                                                             | 13,924                                              | 54.9%                          | 3,296                    | 13.0%                                       | 371.82                                                 | 2.2%                                       | 68                                                                  | MODERATE                                                        | STRONG                                                          |
| Romania               | RO               | EU-13       | 10,640                                                                  | 1.1%          | 1,520                                                             | 4,868                                               | 45.8%                          | 1,389                    | 13.1%                                       | 534.36                                                 |                                            | 20                                                                  | MODEST                                                          | MODEST                                                          |
| Sweden                | SE               | EU-15       | 29,542                                                                  | 2.9%          | 4,220                                                             | 17,619                                              | 59.6%                          | 4,538                    | 15.4%                                       | 581.6                                                  |                                            | 51                                                                  | LEADER                                                          | LEADER                                                          |
| Slovenia              | SI               | EU-13       | 10,458                                                                  | 1.0%          | 1,494                                                             | 4,996                                               | 47.8%                          | 1,248                    | 11.9%                                       | 78.36                                                  | 0.5%                                       | 133                                                                 | FOLLOWER                                                        | MODERATE                                                        |
| Slovakia              | SK               | EU-13       | 4,459                                                                   | 0.4%          | 637                                                               | 1,951                                               | 43.8%                          | 593                      | 13.3%                                       | 104.44                                                 |                                            | 43                                                                  | MODERATE                                                        | MODERATE                                                        |
| United Kingdom        | UK               | EU-15       | 100,607                                                                 | 10.0%         | 14,372                                                            | 61,534                                              | 61.2%                          | 15,382                   | 15.3%                                       | 3280.05                                                | 19.1%                                      | 31                                                                  | FOLLOWER                                                        | STRONG                                                          |
|                       | 1                | Total EU-28 | 883,599                                                                 | 88.0%         | 126,228                                                           | 510,531                                             | 57.8%                          | 134,726                  | 15.2%                                       | 17185.87                                               | 100.0%                                     | 51                                                                  | FOLLOWER                                                        | STRONG                                                          |
|                       |                  | otal EU-13  | 98,047                                                                  | 9.8%          | 14,007                                                            | 47,415                                              | 48.4%                          | 13,108                   | 13.4%                                       | 2998.28                                                | 17.4%                                      | 33                                                                  |                                                                 |                                                                 |
|                       | 7                | otal EU-15  | 785,552                                                                 | 78.2%         | 112,222                                                           | 463,116                                             | 59.0%                          | 121,618                  | 15.5%                                       | 14187.59                                               | 82.6%                                      | 55                                                                  |                                                                 |                                                                 |
|                       | Associated       | d countries | 83,377                                                                  | 8.3%          | 11,911                                                            | 45,876                                              | 55.0%                          | 12,139                   | 14.6%                                       |                                                        |                                            |                                                                     |                                                                 |                                                                 |
|                       | Thric            | d countries | 37,623                                                                  | 3.7%          | 5,375                                                             | 25,376                                              | 67.4%                          | 6,762                    | 18.0%                                       |                                                        |                                            |                                                                     |                                                                 |                                                                 |
|                       | <b>Total Hor</b> | izon 2020   | 1,004,599                                                               | 100.0%        | 143,514                                                           | 581,783 <sup>*</sup>                                | 57.9%                          | 153,627                  | 15.3%                                       |                                                        |                                            |                                                                     |                                                                 |                                                                 |

<sup>\*</sup> Source = Eurostat

## Funding allocation and participants in signed grants (Source: CORDA data – cut-off date: 1 January 2023)

**EUR 68.3 billion** were allocated through **35 426 grants**. In total, **41 575 different organisations** benefited from Horizon 2020 funding, some participating in several Horizon 2020 projects.

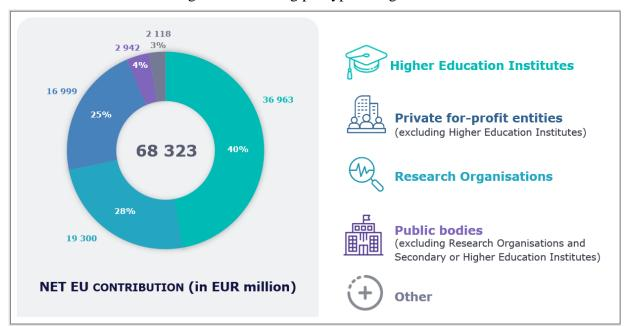


Figure 57: Funding per type of organisation



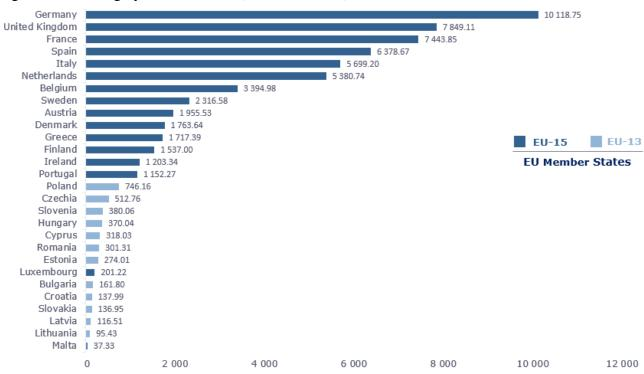


Figure 59: Funds received by Member States (by EUR million GERD)

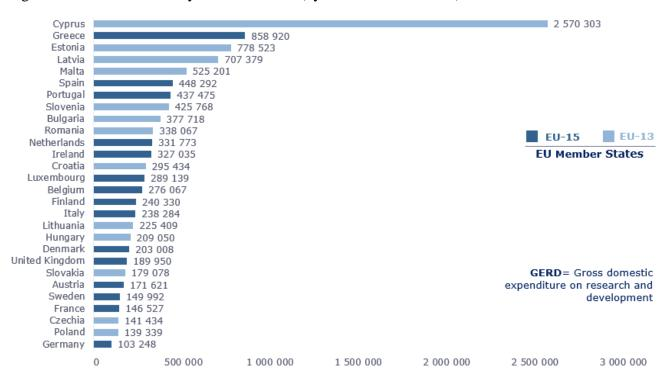



Figure 60: Funding allocation per pillar



Figure 61: Participation by country group

178 104 participations were registered in Horizon 2020, a same organisation participating sometimes in several projects.



(Source: CORDA data - cut-off date: 1 January 2023)

More detail is available in the tables that follow on Horizon 2020 investment (a) by pillar, (b) by organisation type, and (c) by country.

Table 22: Horizon 2020 investments by country and by pillar of Horizon 2020 (Source: CORDA data – cut-off date: 1 January 2023)

| EU-28 Member   | Country   | Country    | Horizon 2020 investments in | Excellent            | Industrial | Societal | Spreading excellence and                        |       | Excellent | Industrial | Societal | Spreading excellence and                |       | Excellent | Industrial | Societal | Spreading excellence and |       |
|----------------|-----------|------------|-----------------------------|----------------------|------------|----------|-------------------------------------------------|-------|-----------|------------|----------|-----------------------------------------|-------|-----------|------------|----------|--------------------------|-------|
| State          | code      | group      | signed grants               |                      | Leadership |          | widening                                        | Other |           | Leadership |          | widening                                | Other |           | Leadership |          |                          | Other |
| ▼              | _         | ~          | (EUR million) ▼             |                      |            |          | participation                                   |       |           |            |          | participation                           |       |           |            |          | participation            |       |
|                |           |            |                             | Investment by pillar |            |          | % of H2020 investments by country and by pillar |       |           |            |          | % of all investments in the same pillar |       |           |            |          |                          |       |
| Austria        | AT        | EU-15      | 1,956                       | 706                  | 448        | 742      | 12                                              | 48    | 36%       | 23%        | 38%      | 1%                                      | 2%    | 3%        | 3%         | 3%       | 1%                       | 39%   |
| Belgium        | BE        | EU-15      | 3,395                       | 913                  | 686        | 1,409    | 267                                             | 120   | 27%       | 20%        | 42%      | 8%                                      | 4%    | 4%        | 5%         | 5%       | 26%                      | 97%   |
| Bulgaria       | BG        | EU-13      | 162                         | 22                   | 25         | 76       | 30                                              | 9     | 14%       | 15%        | 47%      | 19%                                     | 6%    | 0%        | 0%         | 0%       | 3%                       | 8%    |
| Cyprus         | CY        | EU-13      | 318                         | 60                   | 55         | 107      | 88                                              | 8     | 19%       | 17%        | 34%      | 28%                                     | 3%    | 0%        | 0%         | 0%       | 9%                       | 7%    |
| Czechia        | CZ        | EU-13      | 513                         | 162                  | 91         | 177      | 50                                              | 32    | 32%       | 18%        | 35%      | 10%                                     | 6%    | 1%        | 1%         | 1%       | 5%                       | 26%   |
| Germany        | DE        | EU-15      | 10,119                      | 3,942                | 2,178      | 3,558    | 44                                              | 396   | 39%       | 22%        | 35%      | 0%                                      | 4%    | 16%       | 16%        | 13%      | 4%                       | 322%  |
| Denmark        | DK        | EU-15      | 1,764                       | 735                  | 276        | 701      | 5                                               | 48    | 42%       | 16%        | 40%      | 0%                                      | 3%    | 3%        | 2%         | 3%       | 0%                       | 39%   |
| Estonia        | EE        | EU-13      | 274                         | 38                   | 49         | 128      | 53                                              | 6     | 14%       | 18%        | 47%      | 19%                                     | 2%    | 0%        | 0%         | 0%       | 5%                       | 5%    |
| Greece         | EL        | EU-15      | 1,717                       | 289                  | 560        | 829      | 6                                               | 34    | 17%       | 33%        | 48%      | 0%                                      | 2%    | 1%        | 4%         | 3%       | 1%                       | 28%   |
| Spain          | ES        | EU-15      | 6,379                       | 1,767                | 1,625      | 2,797    | 9                                               | 181   | 28%       | 25%        | 44%      | 0%                                      | 3%    | 7%        | 12%        | 11%      | 1%                       | 147%  |
| Finland        | FI        | EU-15      | 1,537                       | 457                  | 413        | 601      | 15                                              | 52    | 30%       | 27%        | 39%      | 1%                                      | 3%    | 2%        | 3%         | 2%       | 1%                       | 42%   |
| France         | FR        | EU-15      | 7,444                       | 2,763                | 1,569      | 2,856    | 16                                              | 239   | 37%       | 21%        | 38%      | 0%                                      | 3%    | 11%       | 11%        | 11%      | 2%                       | 195%  |
| Croatia        | HR        | EU-13      | 138                         | 29                   | 17         | 75       | 10                                              | 6     | 21%       | 12%        | 55%      | 7%                                      | 5%    | 0%        | 0%         | 0%       | 1%                       | 5%    |
| Hungary        | HU        | EU-13      | 370                         | 116                  | 70         | 139      | 25                                              | 20    | 31%       | 19%        | 38%      | 7%                                      | 5%    | 0%        | 1%         | 1%       | 2%                       | 16%   |
| Ireland        | IE        | EU-15      | 1,203                       | 416                  | 301        | 431      | 6                                               | 50    | 35%       | 25%        | 36%      | 0%                                      | 4%    | 2%        | 2%         | 2%       | 1%                       | 40%   |
| Italy          | IT        | EU-15      | 5,699                       | 1,713                | 1,295      | 2,459    | 15                                              | 218   | 30%       | 23%        | 43%      | 0%                                      | 4%    | 7%        | 9%         | 9%       | 1%                       | 177%  |
| Lithuania      | LT        | EU-13      | 95                          | 14                   | 26         | 40       | 5                                               | 10    | 15%       | 27%        | 42%      | 6%                                      | 10%   | 0%        | 0%         | 0%       | 1%                       | 8%    |
| Luxembourg     | LU        | EU-15      | 201                         | 46                   | 64         | 84       | 5                                               | 2     | 23%       | 32%        | 42%      | 2%                                      | 1%    | 0%        | 0%         | 0%       | 0%                       | 2%    |
| Latvia         | LV        | EU-13      | 117                         | 12                   | 21         | 51       | 28                                              | 4     | 10%       | 18%        | 44%      | 24%                                     | 4%    | 0%        | 0%         | 0%       | 3%                       | 3%    |
| Malta          | MT        | EU-13      | 37                          | 7                    | 5          | 20       | 4                                               | 1     | 19%       | 14%        | 52%      | 11%                                     | 4%    | 0%        | 0%         | 0%       | 0%                       | 1%    |
| Netherlands    | NL        | EU-15      | 5,381                       | 2,158                | 892        | 2,218    | 12                                              | 101   | 40%       | 17%        | 41%      | 0%                                      | 2%    | 9%        | 6%         | 8%       | 1%                       | 82%   |
| Poland         | PL        | EU-13      | 746                         | 197                  | 217        | 244      | 60                                              | 28    | 26%       | 29%        | 33%      | 8%                                      | 4%    | 1%        | 2%         | 1%       | 6%                       | 23%   |
| Portugal       | PT        | EU-15      | 1,152                       | 316                  | 245        | 454      | 102                                             | 34    | 27%       | 21%        | 39%      | 9%                                      | 3%    | 1%        | 2%         | 2%       | 10%                      | 28%   |
| Romania        | RO        | EU-13      | 301                         | 46                   | 49         | 183      | 11                                              | 12    | 15%       | 16%        | 61%      | 3%                                      | 4%    | 0%        | 0%         | 1%       | 1%                       | 10%   |
| Sweden         | SE        | EU-15      | 2,317                       | 887                  | 412        | 945      | 13                                              | 60    | 38%       | 18%        | 41%      | 1%                                      | 3%    | 4%        | 3%         | 4%       | 1%                       | 49%   |
| Slovenia       | SI        | EU-13      | 380                         | 69                   | 84         | 181      | 26                                              | 19    | 18%       | 22%        | 48%      | 7%                                      | 5%    | 0%        | 1%         | 1%       | 3%                       | 16%   |
| Slovakia       | SK        | EU-13      | 137                         | 26                   | 20         | 64       | 18                                              | 9     | 19%       | 15%        | 47%      | 13%                                     | 6%    | 0%        | 0%         | 0%       | 2%                       | 7%    |
| United Kingdom | UK        | EU-15      | 7,849                       | 4,106                | 965        | 2,542    | 35                                              | 201   | 52%       | 12%        | 32%      | 0%                                      | 3%    | 16%       | 7%         | 10%      | 3%                       | 163%  |
|                | To        | otal EU-28 | 61,701                      | 22,013               | 12,657     | 24,114   | 969                                             | 1,948 | 36%       | 21%        | 39%      | 2%                                      | 3%    | 88%       | 92%        | 91%      | 95%                      | 1584% |
|                | To        | tal EU-13  | 3,589                       | 800                  | 729        | 1,486    | 409                                             | 165   | 22%       | 20%        | 41%      | 11%                                     | 5%    | 3%        | 5%         | 6%       |                          | 134%  |
|                |           | tal EU-15  | 58,112                      | 21,213               | 11,928     | 22,627   | 560                                             | 1,783 | 37%       | 21%        |          | 1%                                      | 3%    | 85%       | 86%        | 86%      |                          | 1450% |
| А              | ssociated |            | 6,094                       | 2908                 | 1106       | -        | 48                                              | 139   | 48%       | 18%        |          | 1%                                      | 2%    | 12%       |            | 7%       |                          | I     |
|                |           | countries  | 528                         | 104                  | 36         |          |                                                 | 5.5   | 20%       | 7%         |          | 0%                                      | 1%    | 0%        |            | 1%       |                          |       |
| т              | otal Hori |            | 68,323                      | 25,025               | 13,799     | 26,389   | 1,017                                           | 123   | 37%       | 20%        |          | 1%                                      | 0%    | 100%      |            | 100%     |                          |       |

Table 23: Horizon 2020 investments by type of organisation (Source: CORDA data – cut-off date: 1 January 2023)

| EU-28<br>Member<br>State | Country code | Country<br>group | Horizon 2020<br>investments in<br>signed grants<br>(EUR million) | HES                                | PRC    | PUB   | REC        | ОТН                                        | HES | PRC | PUB | REC | ОТН                                          | HES  | PRC  | PUB  | REC  | ОТН  |
|--------------------------|--------------|------------------|------------------------------------------------------------------|------------------------------------|--------|-------|------------|--------------------------------------------|-----|-----|-----|-----|----------------------------------------------|------|------|------|------|------|
|                          |              |                  |                                                                  | Investment by type of organisation |        |       | % of ir    | % of investments in a country by org. type |     |     |     |     | % of investments to an org. type, by country |      |      |      |      |      |
| Austria                  | AT           | EU-15            | 1,956                                                            | 776                                | 623    | 24    | 428        | 104                                        | 40% | 32% | 1%  | 22% | 5%                                           | 3%   | 3%   | 1%   | 3%   | 4%   |
| Belgium                  | BE           | EU-15            | 3,395                                                            | 1,097                              | 736    | 69    | 790        | 704                                        | 32% | 22% | 2%  | 23% | 21%                                          | 4%   | 4%   | 3%   | 5%   | 24%  |
| Bulgaria                 | BG           | EU-13            | 162                                                              | 41                                 | 52     | 11    | 47         | 10                                         | 25% | 32% | 7%  | 29% | 6%                                           | 0%   | 0%   | 1%   | 0%   | 0%   |
| Cyprus                   | CY           | EU-13            | 318                                                              | 133                                | 129    | 10    | 35         | 12                                         | 42% | 41% | 3%  | 11% | 4%                                           | 0%   | 1%   | 0%   | 0%   | 0%   |
| Czechia                  | CZ           | EU-13            | 513                                                              | 227                                | 149    | 16    | 99         | 22                                         | 44% | 29% | 3%  | 19% | 4%                                           | 1%   | 1%   | 1%   | 1%   | 1%   |
| Germany                  | DE           | EU-15            | 10,119                                                           | 3,622                              | 2,737  | 138   | 3,337      | 286                                        | 36% | 27% | 1%  | 33% | 3%                                           | 13%  | 14%  | 6%   | 20%  | 10%  |
| Denmark                  | DK           | EU-15            | 1,764                                                            | 1,048                              | 444    | 103   | 106        | 62                                         | 59% | 25% | 6%  | 6%  | 4%                                           | 4%   | 2%   | 5%   | 1%   | 2%   |
| Estonia                  | EE           | EU-13            | 274                                                              | 133                                | 92     | 18    | 7          | 25                                         | 48% | 34% | 6%  | 2%  | 9%                                           | 0%   | 0%   | 1%   | 0%   | 1%   |
| Greece                   | EL           | EU-15            | 1,717                                                            | 473                                | 511    | 35    | 665        | 34                                         | 28% | 30% | 2%  | 39% | 2%                                           | 2%   | 3%   | 2%   | 4%   | 1%   |
| Spain                    | ES           | EU-15            | 6,379                                                            | 1,394                              | 2,171  | 297   | 2,291      | 226                                        | 22% | 34% | 5%  | 36% | 4%                                           | 5%   | 11%  | 14%  | 13%  | 8%   |
| Finland                  | FI           | EU-15            | 1,537                                                            | 652                                | 400    | 41    | 390        | 55                                         | 42% | 26% | 3%  | 25% | 4%                                           | 2%   | 2%   | 2%   | 2%   | 2%   |
| France                   | FR           | EU-15            | 7,444                                                            | 1,128                              | 2,596  | 200   | 3,254      | 266                                        | 15% | 35% | 3%  | 44% | 4%                                           | 4%   | 13%  | 9%   | 19%  | 9%   |
| Croatia                  | HR           | EU-13            | 138                                                              | 45                                 | 39     | 13    | 35         | 7                                          | 32% | 28% | 9%  | 25% | 5%                                           | 0%   | 0%   | 1%   | 0%   | 0%   |
| Hungary                  | HU           | EU-13            | 370                                                              | 98                                 | 122    | 18    | 83         | 49                                         | 27% | 33% | 5%  | 22% | 13%                                          | 0%   | 1%   | 1%   | 0%   | 2%   |
| Ireland                  | IE           | EU-15            | 1,203                                                            | 689                                | 416    | 46    | 32         | 21                                         | 57% | 35% | 4%  | 3%  | 2%                                           | 3%   | 2%   | 2%   | 0%   | 1%   |
| Italy                    | IT           | EU-15            | 5,699                                                            | 1,901                              | 2,108  | 169   | 1,363      | 157                                        | 33% | 37% | 3%  | 24% | 3%                                           | 7%   | 11%  | 8%   | 8%   | 5%   |
| Lithuania                | LT           | EU-13            | 95                                                               | 28                                 | 32     | 11    | 13         | 12                                         | 29% | 33% | 11% | 14% | 12%                                          | 0%   | 0%   | 1%   | 0%   | 0%   |
| Luxembourg               | g LU         | EU-15            | 201                                                              | 63                                 | 86     | 7     | 36         | 9                                          | 31% | 43% | 3%  | 18% | 5%                                           | 0%   | 0%   | 0%   | 0%   | 0%   |
| Latvia                   | LV           | EU-13            | 117                                                              | 47                                 | 33     | 12    | 17         | 7                                          | 40% | 28% | 11% | 14% | 6%                                           | 0%   | 0%   | 1%   | 0%   | 0%   |
| Malta                    | MT           | EU-13            | 37                                                               | 18                                 | 9      | 7     | 2          | 1                                          | 48% | 25% | 19% | 6%  | 3%                                           | 0%   | 0%   | 0%   | 0%   | 0%   |
| Netherlands              | NL           | EU-15            | 5,381                                                            | 2,666                              | 1,313  | 111   | 1,000      | 291                                        | 50% | 24% | 2%  | 19% | 5%                                           | 10%  | 7%   | 5%   | 6%   | 10%  |
| Poland                   | PL           | EU-13            | 746                                                              | 206                                | 190    | 49    | 211        | 90                                         | 28% | 25% | 7%  | 28% | 12%                                          | 1%   | 1%   | 2%   | 1%   | 3%   |
| Portugal                 | PT           | EU-15            | 1,152                                                            | 301                                | 322    | 57    | 437        | 35                                         | 26% | 28% | 5%  | 38% | 3%                                           | 1%   | 2%   | 3%   | 3%   | 1%   |
| Romania                  | RO           | EU-13            | 301                                                              | 63                                 | 111    | 20    | 79         | 29                                         | 21% | 37% | 7%  | 26% | 9%                                           | 0%   | 1%   | 1%   | 0%   | 1%   |
| Sweden                   | SE           | EU-15            | 2,317                                                            | 1,324                              | 600    | 165   | 192        | 34                                         | 57% | 26% | 7%  | 8%  | 1%                                           | 5%   | 3%   | 8%   | 1%   | 1%   |
| Slovenia                 | SI           | EU-13            | 380                                                              | 72                                 | 135    | 25    | 139        | 9                                          | 19% | 36% | 7%  | 37% | 2%                                           | 0%   | 1%   | 1%   | 1%   | 0%   |
| Slovakia                 | SK           | EU-13            | 137                                                              | 48                                 | 54     | 7     | 19         | 10                                         | 35% | 39% | 5%  | 14% | 7%                                           | 0%   | 0%   | 0%   | 0%   | 0%   |
| United Kingo             | UK           | EU-15            | 7,849                                                            | 5,420                              | 1,464  | 178   | 632        | 156                                        | 69% | 19% | 2%  | 8%  | 2%                                           | 20%  | 8%   | 8%   | 4%   | 5%   |
|                          |              | Total EU-28      | 61,701                                                           | 23,713                             | 17,674 | 1,854 | 15,738     | 2,722                                      | 38% | 29% | 3%  | 26% | 4%                                           | 88%  | 92%  | 88%  | 93%  | 93%  |
|                          |              | Total EU-13      | 3,589                                                            | 1,158                              | 1,147  | 217   | <i>785</i> | 282                                        | 32% | 32% | 6%  | 22% | 8%                                           | 4%   | 6%   | 10%  | 5%   | 10%  |
|                          |              | Total EU-15      | 58,112                                                           | 22,555                             | 16,527 | 1,638 | 14,953     | 2,440                                      | 39% | 28% | 3%  | 26% | 4%                                           | 84%  | 86%  | 77%  | 88%  | 83%  |
|                          | Associate    | ed countries     | 6,094                                                            | 3,030                              | 1,558  | 222   | 1,134      | 150                                        | 50% | 26% | 4%  | 19% | 2%                                           | 11%  | 8%   | 10%  | 7%   | 5%   |
|                          | Thr          | id countries     | 528                                                              | 221                                | 68     | 41    | 127        | 70                                         | 42% | 13% | 8%  | 24% | 13%                                          | 1%   | 0%   | 2%   | 1%   | 2%   |
|                          | Total H      | lorizon 2020     | 68,323                                                           | 26,964                             | 19,300 | 2,118 | 16,999     | 2,942                                      | 39% | 28% | 3%  | 25% | 4%                                           | 100% | 100% | 100% | 100% | 100% |

Legend:

HES - Higher Education Instritutions

REC- Research Organisations

PRC - Private-for-profit entities

PUB - Public bodies

OTH - Other

Table 24: Participation in Horizon 2020 by country (Source: CORDA data – cut-off date: 1 January 2023)

| EU-28<br>Member<br>State | Country code | Countr<br>y group | Horizon 2020 participations in signed grants over 2014-2020 | % of total | Horizon 2020 participations in signed grants per year | 000 scientists and Engineers | Share of scientists<br>and engineers in<br>EU28 | Participations per '000 scientists and engineers in the population | Number of Horizon 2020 projects with at least 1 participant from the countr | % of total |
|--------------------------|--------------|-------------------|-------------------------------------------------------------|------------|-------------------------------------------------------|------------------------------|-------------------------------------------------|--------------------------------------------------------------------|-----------------------------------------------------------------------------|------------|
| Austria                  | AT           | EU-15             | 5,092                                                       | 2.9%       | 727                                                   | 329.22                       |                                                 | 15.5                                                               | 3,232                                                                       | 9.1%       |
| Belgium                  | BE           | EU-15             | 8,452                                                       | 4.7%       | 1,207                                                 | 466.96                       |                                                 | 18.1                                                               | 5,056                                                                       | 14.3%      |
| Bulgaria                 | BG           | EU-13             | 998                                                         | 0.6%       | 143                                                   | 191.5                        |                                                 | 5.2                                                                | 666                                                                         | 1.9%       |
| Cyprus                   | CY           | EU-13             | 986                                                         | 0.6%       | 141                                                   | 26.18                        |                                                 | 37.7                                                               | 736                                                                         | 2.1%       |
| Czechia                  | CZ           | EU-13             | 1,883                                                       | 1.1%       | 269                                                   | 331.22                       |                                                 | 5.7                                                                | 1,398                                                                       | 3.9%       |
| Germany                  | DE           | EU-15             | 20,787                                                      | 11.7%      | 2,970                                                 | 3090.6                       |                                                 | 6.7                                                                | 9,937                                                                       | 28.1%      |
| Denmark                  | DK           | EU-15             | 4,002                                                       | 2.2%       | 572                                                   | 282.94                       | 1.6%                                            | 14.1                                                               | 2,910                                                                       | 8.2%       |
| Estonia                  | EE           | EU-13             | 899                                                         | 0.5%       | 128                                                   | 44.44                        | 0.3%                                            | 20.2                                                               | 701                                                                         | 2.0%       |
| Greece                   | EL           | EU-15             | 5,502                                                       | 3.1%       | 786                                                   | 250.76                       | 1.5%                                            | 21.9                                                               | 2,901                                                                       | 8.2%       |
| Spain                    | ES           | EU-15             | 18,885                                                      | 10.6%      | 2,698                                                 | 1380.32                      | 8.0%                                            | 13.7                                                               | 8,808                                                                       | 24.9%      |
| Finland                  | FI           | EU-15             | 3,512                                                       | 2.0%       | 502                                                   | 277.42                       | 1.6%                                            | 12.7                                                               | 2,243                                                                       | 6.3%       |
| France                   | FR           | EU-15             | 17,155                                                      | 9.6%       | 2,451                                                 | 1739.62                      | 10.1%                                           | 9.9                                                                | 8,005                                                                       | 22.6%      |
| Croatia                  | HR           | EU-13             | 820                                                         | 0.5%       | 117                                                   | 96.66                        | 0.6%                                            | 8.5                                                                | 584                                                                         | 1.6%       |
| Hungary                  | HU           | EU-13             | 1,555                                                       | 0.9%       | 222                                                   | 260.3                        | 1.5%                                            | 6.0                                                                | 1,144                                                                       | 3.2%       |
| Ireland                  | IE           | EU-15             | 2,966                                                       | 1.7%       | 424                                                   | 231.44                       | 1.3%                                            | 12.8                                                               | 2,161                                                                       | 6.1%       |
| Italy                    | IT           | EU-15             | 17,176                                                      | 9.6%       | 2,454                                                 | 1043.38                      | 6.1%                                            | 16.5                                                               | 7,893                                                                       | 22.3%      |
| Lithuania                | LT           | EU-13             | 619                                                         | 0.3%       | 88                                                    | 97.28                        | 0.6%                                            | 6.4                                                                | 504                                                                         | 1.4%       |
| Luxemboui                | LU           | EU-15             | 629                                                         | 0.4%       | 90                                                    | 26.94                        | 0.2%                                            | 23.3                                                               | 539                                                                         | 1.5%       |
| Latvia                   | LV           | EU-13             | 551                                                         | 0.3%       | 79                                                    | 47.54                        | 0.3%                                            | 11.6                                                               | 437                                                                         | 1.2%       |
| Malta                    | MT           | EU-13             | 263                                                         | 0.1%       | 38                                                    | 16.02                        | 0.1%                                            | 16.4                                                               | 192                                                                         | 0.5%       |
| Netherland               | NL           | EU-15             | 11,131                                                      | 6.2%       | 1,590                                                 | 834.52                       | 4.9%                                            | 13.3                                                               | 6,178                                                                       | 17.4%      |
| Poland                   | PL           | EU-13             | 2,855                                                       | 1.6%       | 408                                                   | 1169.98                      | 6.8%                                            | 2.4                                                                | 1,959                                                                       | 5.5%       |
| Portugal                 | PT           | EU-15             | 3,961                                                       | 2.2%       | 566                                                   | 371.82                       | 2.2%                                            | 10.7                                                               | 2,447                                                                       | 6.9%       |
| Romania                  | RO           | EU-13             | 1,619                                                       | 0.9%       | 231                                                   | 534.36                       | 3.1%                                            | 3.0                                                                | 1,056                                                                       | 3.0%       |
| Sweden                   | SE           | EU-15             | 5,214                                                       | 2.9%       | 745                                                   | 581.6                        | 3.4%                                            | 9.0                                                                | 3,408                                                                       | 9.6%       |
| Slovenia                 | SI           | EU-13             | 1,480                                                       | 0.8%       | 211                                                   | 78.36                        | 0.5%                                            | 18.9                                                               | 1,016                                                                       | 2.9%       |
| Slovakia                 | SK           | EU-13             | 697                                                         | 0.4%       | 100                                                   | 104.44                       | 0.6%                                            | 6.7                                                                | 516                                                                         | 1.5%       |
| United Kin               | UK           | EU-15             | 17,458                                                      | 9.8%       | 2,494                                                 | 3280.05                      | 19.1%                                           | 5.3                                                                | 10,517                                                                      | 29.7%      |
|                          | То           | tal EU-28         | 157,147                                                     | 88.2%      | 22,450                                                | 17185.87                     | 100.0%                                          | 9.1                                                                | 32,552                                                                      | 91.9%      |
|                          | То           | tal EU-13         | 15,225                                                      | 8.5%       | 2,175                                                 | 2998.28                      | 17.4%                                           | 5.1                                                                | 6,374                                                                       | 18.0%      |
|                          | То           | tal EU-15         | 141,922                                                     | 79.7%      | 20,275                                                | 14187.59                     | 82.6%                                           | 10.0                                                               | 31,364                                                                      | 88.5%      |
| As                       | ssociated    | countries         | 13,669                                                      | 7.7%       | 1,953                                                 |                              |                                                 |                                                                    | 7,958                                                                       | 22.5%      |
|                          | Thrid        | countries         | 7,288                                                       | 4.1%       | 1,041                                                 |                              |                                                 |                                                                    | 3,221                                                                       | 9.1%       |
| To                       | otal Horiz   | on 2020           | 178,104                                                     | 100.0%     | 25,443                                                | 123                          |                                                 |                                                                    | 35,426                                                                      | 100.0%     |

Table 25: Horizon 2020 investments by country (Source: CORDA data – cut-off date: 1January 2023)

| EU-28<br>Member<br>State | Country code | Countr<br>y group | Horizon 2020<br>investments in<br>signed grants (EUR<br>million) over 2014-<br>2020 | % of total H2020 investment | % of H2020<br>investment in EU-<br>28 | Horizon 2020<br>investments in<br>signed grants (EUR<br>million) per year | GERD (in EUR<br>million* | Horizon 2020<br>investment in EUR<br>per EUR million of<br>GERD | European<br>Innovation<br>Scoreboard Country<br>Group (2014) | European<br>Innovation<br>Scoreboard Country<br>Group (2020) |
|--------------------------|--------------|-------------------|-------------------------------------------------------------------------------------|-----------------------------|---------------------------------------|---------------------------------------------------------------------------|--------------------------|-----------------------------------------------------------------|--------------------------------------------------------------|--------------------------------------------------------------|
| Austria                  | AT           | EU-15             | 1,956                                                                               | 2.9%                        | 3.2%                                  | 279                                                                       | 11394.48271              | 17,162                                                          | FOLLOWER                                                     | STRONG                                                       |
| Belgium                  | BE           | EU-15             | 3,395                                                                               | 5.0%                        | 5.5%                                  | 485                                                                       | 12297.66929              | 27,607                                                          |                                                              | STRONG                                                       |
| Bulgaria                 | BG           | EU-13             | 162                                                                                 | 0.2%                        | 0.3%                                  | 23                                                                        | 428.3682857              | 37,772                                                          | MODEST                                                       | MODEST                                                       |
| Cyprus                   | CY           | EU-13             | 318                                                                                 | 0.5%                        | 0.5%                                  | 45                                                                        | 123.7331429              | 257,030                                                         | FOLLOWER                                                     | MODERATE                                                     |
| Czechia                  | CZ           | EU-13             | 513                                                                                 | 0.8%                        | 0.8%                                  | 73                                                                        | 3625.455286              | 14,143                                                          | MODERATE                                                     | MODERATE                                                     |
| Germany                  | DE           | EU-15             | 10,119                                                                              | 14.8%                       | 16.4%                                 | 1,446                                                                     | 98004.74043              | 10,325                                                          |                                                              | STRONG                                                       |
| Denmark                  | DK           | EU-15             | 1,764                                                                               | 2.6%                        | 2.9%                                  | 252                                                                       | 8687.528429              | 20,301                                                          | LEADER                                                       | LEADER                                                       |
| Estonia                  | EE           | EU-13             | 274                                                                                 | 0.4%                        | 0.4%                                  | 39                                                                        | 351.96                   | 77,852                                                          | FOLLOWER                                                     | STRONG                                                       |
| Greece                   | EL           | EU-15             | 1,717                                                                               | 2.5%                        | 2.8%                                  | 245                                                                       | 1,999.48                 | 85,892                                                          | MODERATE                                                     | MODERATE                                                     |
| Spain                    | ES           | EU-15             | 6,379                                                                               | 9.3%                        | 10.3%                                 | 911                                                                       | 14,228.82                | 44,829                                                          | MODERATE                                                     | MODERATE                                                     |
| Finland                  | FI           | EU-15             | 1,537                                                                               | 2.2%                        | 2.5%                                  | 220                                                                       | 6,395.40                 | 24,033                                                          | LEADER                                                       | LEADER                                                       |
| France                   | FR           | EU-15             | 7,444                                                                               | 10.9%                       | 12.1%                                 | 1,063                                                                     | 50,802.01                | 14,653                                                          | FOLLOWER                                                     | STRONG                                                       |
| Croatia                  | HR           | EU-13             | 138                                                                                 | 0.2%                        | 0.2%                                  | 20                                                                        | 467.09                   | 29,543                                                          | MODERATE                                                     | MODERATE                                                     |
| Hungary                  | HU           | EU-13             | 370                                                                                 | 0.5%                        | 0.6%                                  | 53                                                                        | 1,770.11                 | 20,905                                                          | MODERATE                                                     | MODERATE                                                     |
| Ireland                  | IE           | EU-15             | 1,203                                                                               | 1.8%                        | 2.0%                                  | 172                                                                       | 3,679.56                 | 32,703                                                          | FOLLOWER                                                     | STRONG                                                       |
| Italy                    | IT           | EU-15             | 5,699                                                                               | 8.3%                        | 9.2%                                  | 814                                                                       | 23,917.67                | 23,828                                                          | MODERATE                                                     | MODERATE                                                     |
| Lithuania                | LT           | EU-13             | 95                                                                                  | 0.1%                        | 0.2%                                  | 14                                                                        | 423.37                   | 22,541                                                          | MODERATE                                                     | MODERATE                                                     |
| Luxemboui                | LU           | EU-15             | 201                                                                                 | 0.3%                        | 0.3%                                  | 29                                                                        | 695.91                   | 28,914                                                          | FOLLOWER                                                     | LEADER                                                       |
| Latvia                   | LV           | EU-13             | 117                                                                                 | 0.2%                        | 0.2%                                  | 17                                                                        | 164.70                   | 70,738                                                          | MODEST                                                       | MODERATE                                                     |
| Malta                    | MT           | EU-13             | 37                                                                                  | 0.1%                        | 0.1%                                  | 5                                                                         | 71.08                    | 52,520                                                          | MODERATE                                                     | MODERATE                                                     |
| Netherland               | NL           | EU-15             | 5,381                                                                               | 7.9%                        | 8.7%                                  | 769                                                                       | 16,218.14                | 33,177                                                          | FOLLOWER                                                     | LEADER                                                       |
| Poland                   | PL           | EU-13             | 746                                                                                 | 1.1%                        | 1.2%                                  | 107                                                                       | 5,355.02                 | 13,934                                                          | MODERATE                                                     | MODERATE                                                     |
| Portugal                 | PT           | EU-15             | 1,152                                                                               | 1.7%                        | 1.9%                                  | 165                                                                       | 2,633.90                 | 43,747                                                          | MODERATE                                                     | STRONG                                                       |
| Romania                  | RO           | EU-13             | 301                                                                                 | 0.4%                        | 0.5%                                  | 43                                                                        | 891.27                   | 33,807                                                          | MODEST                                                       | MODEST                                                       |
| Sweden                   | SE           | EU-15             | 2,317                                                                               | 3.4%                        | 3.8%                                  | 331                                                                       | 15,444.75                | 14,999                                                          | LEADER                                                       | LEADER                                                       |
| Slovenia                 | SI           | EU-13             | 380                                                                                 | 0.6%                        | 0.6%                                  | 54                                                                        | 892.64                   | 42,577                                                          | FOLLOWER                                                     | MODERATE                                                     |
| Slovakia                 | SK           | EU-13             | 137                                                                                 | 0.2%                        | 0.2%                                  | 20                                                                        | 764.74                   | 17,908                                                          | MODERATE                                                     | MODERATE                                                     |
| United Kin <sub>{</sub>  | UK           | EU-15             | 7,849                                                                               | 11.5%                       | 12.7%                                 | 1,121                                                                     | 41,322.07                | 18,995                                                          | FOLLOWER                                                     | STRONG                                                       |
|                          | _            | tal EU-28         | 61,701                                                                              | 90.3%                       | 100.0%                                | 8,814                                                                     | 323,052                  | 19,099                                                          |                                                              | STRONG                                                       |
|                          |              | tal EU-13         | 3,589                                                                               | 5.3%                        |                                       | 8,535                                                                     | 15,330                   | 23,412                                                          |                                                              |                                                              |
|                          |              | tal EU-15         | 58,112                                                                              | 85.1%                       |                                       | 16,864                                                                    | 307,722                  | 18,885                                                          |                                                              |                                                              |
| As                       | ssociated    | countries         | 6,094                                                                               | 8.9%                        |                                       | 25,376                                                                    |                          |                                                                 |                                                              |                                                              |
|                          | Thrid        | countries         | 528                                                                                 | 0.8%                        |                                       | 124 42,195                                                                |                          |                                                                 |                                                              |                                                              |
| To                       | otal Horiz   | on 2020           | 68,323                                                                              | 100.0%                      |                                       | 67,498                                                                    |                          |                                                                 |                                                              |                                                              |

<sup>\*</sup> Source: Eurostat

# Funding rates and leverage

Table 26: Horizon 2020 funding rates and direct leverage factors, by type of action

|                                                                 | Funding rate, in %134   | Direct leverage factor (PRC), in EUR |
|-----------------------------------------------------------------|-------------------------|--------------------------------------|
| Horizon 2020                                                    | varies                  | 0.23 (0.57)                          |
| Horizon 2020 excluding fundamental research (ERC, MSCA) and CSA | varies                  | 0.35 (0.63)                          |
| RIA                                                             | 100                     | 0.05 (0.08)                          |
| IA                                                              | 70 (100 for non-profit) | 0.24 (0.62)                          |
| SME Instrument                                                  | -                       | 0.43                                 |
| JTIs                                                            | varies                  | 1.08                                 |
| ERA-NET Cofund                                                  | 33                      | 2.2                                  |
| EJP Cofund                                                      | 70                      | 0.92                                 |
| KICs                                                            | -                       | 0.23                                 |
| Art. 185                                                        | varies                  | 0.52                                 |

*Notes:* Definitions provided in glossary. Data is retrieved from e-CORDA (cut-off date 07/02/2023). For Art. 185 TFEU initiatives only 40% of the cost data is available.

Table 27: Horizon 2020 direct leverage factors for Innovation Actions (IA), by programme part

| Programme part                                                                    | <b>Direct leverage factor</b> , in EUR |
|-----------------------------------------------------------------------------------|----------------------------------------|
| Secure, clean and efficient energy                                                | 0.44                                   |
| Smart, green and integrated transport                                             | 0.26                                   |
| Secure societies - protecting the freedom and security of Europe and its citizens | 0.21                                   |
| Leadership in enabling and industrial technologies (LEIT)                         | 0.2                                    |
| Climate action, environment, resource efficiency and raw materials                | 0.15                                   |

*Notes:* Definitions provided in the glossary. Data from ECORDA (cut-off date 07/02/2023). Only the programme parts with the highest leverage (first five) are presented.

<sup>&</sup>lt;sup>134</sup> Actual funding rate can be lower as applicants can request less funding than the maximum amount defined by the funding rate. The reasons some applicants request less funding than the maximum vary, but one is that they may receive funding from another source. Lower requested amount (lower funding rate) translates into higher direct leverage factor (see glossary for definitions and formal relationship among the two).

### Level of TRLs

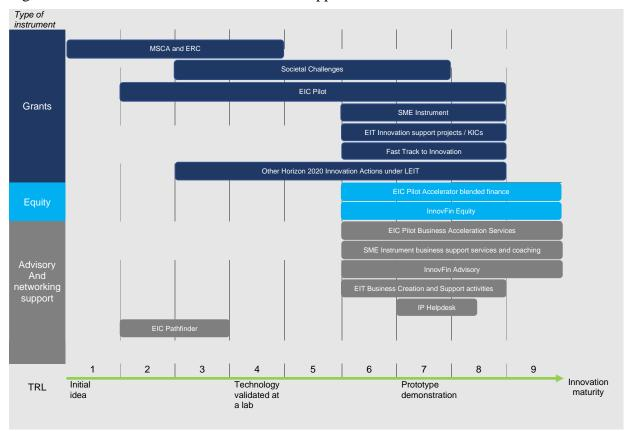


Figure 62: Selected features of Horizon 2020 support across the TRL scale

Source: European Commission, Directorate-General for Research and Innovation, Evaluation study on the European Innovation Council (EIC) pilot: final report, Publications Office of the European Union, 2022, p. 60, <a href="https://data.europa.eu/doi/10.2777/261324">https://data.europa.eu/doi/10.2777/261324</a> - updated by PPMI for the Innovative Europe evaluation study (2023) and adapted by DG RTD in May 2023.